Tips

For Avoiding Collisions in A-Cat Regattas

Tipps for avoiding collisions in A-Cat Regattas

At some regattas in recent years there have been serious collisions between two or more participants. In view of the high risk of injury and the high repair costs, we as a class association, want to do everything we can to avoid collisions in future.

Due to the very high speeds of Open foiling and Classic A-cats, sailors need to be particularly careful and caution is necessary for all sailors when the closing speed of boats can be more than 50 knots (up to 100 km/h)! In this challenging situation, with sometimes very many boats on the regatta course, in addition to essential sailing preparation, an in-depth knowledge of the rules is also very helpful for successful and stress-free participation.

In a boat class as fast-paced as the A-Cat, it is particularly important that all regatta participants observe rule 14: Avoid contact. Nobody should stubbornly insist on their right of way! If at all possible, even with right of way, you must use a last-minute manoeuvre to avoid contact and then call a protest.

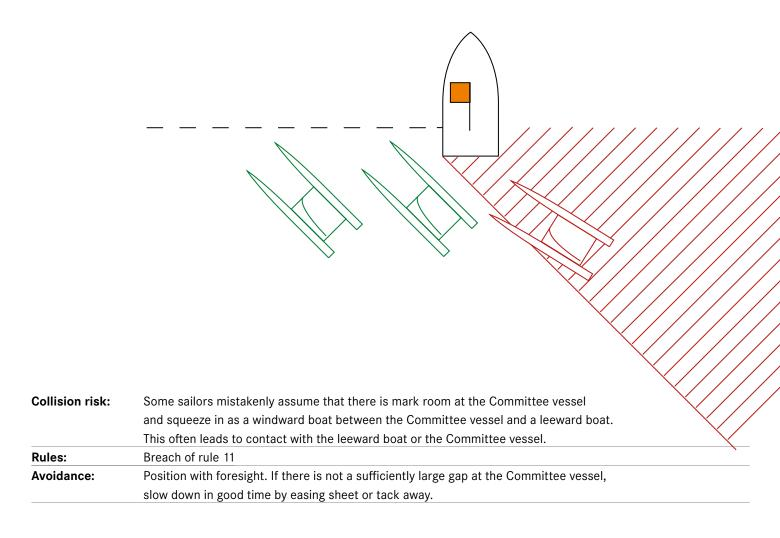
In the following, we show some important standard situations in which experience has shown us that collisions occur with particular frequency. We mention RRS rules 10 to 22 of the Racing Rules of Sailing, which are also binding for us. And we give tips on how to avoid crash-intensive situations by sailing with foresight. This summary is naturally not complete, but it will give you a good initial overview in a short space of time.

This document was compiled by a working group of dedicated A-Cat sailors: Christian Stock, Dominik Peikert, Matthias Dietz (+), Rainer Bohrer. We dedicate it to our deceased sailing friend Matthias Dietz, whose great fairness should be a role model for us all.

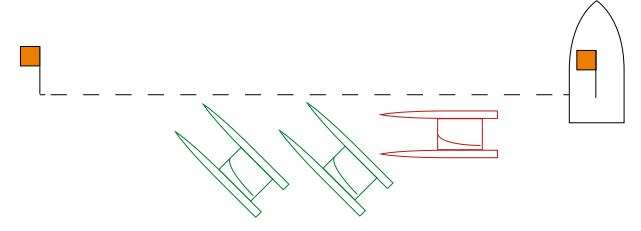
Waiting before the start

Collision risk:	When drifting before the start, sailors often sit on the boat facing backwards, even if they have no right of way, or they are inattentive. This repeatedly leads to collisions with other boats (with or without right of way).
Rules:	These rules may be violated: 10, 11, 12, 14, 21, 23
Avoidance:	Avoidance: Keep an eye on where other boats are positioned at all times.
	When approaching other boats while drifting, pick up speed in good time to be able to change course and take
	evasive action. It is advisable to wait with wind from starboard. This way, all boats drift in the same direction
	and you have the right of way over boats on port.

Starting at the Committee vessel



Reaching at the starting line



Collision risk: Occasionally, sailors on starboard tack are beam reaching along the starting line.

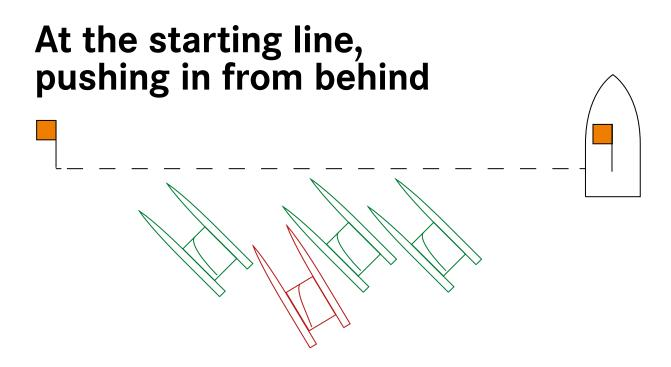
This often results in collisions with leeward boats that have the right of way, especially shortly

before the start signal.

Rules: Breach of rule 11

Avoidance: Always give leeward boats enough room.

If necessary, you must accept a false start (OCS) in order to keep clear.



Collision risk:

Before the start, it is generally permitted to sail from behind into a sufficiently large gap between a leeward boat and a windward boat.

Rules:

Violation of rules 11, 15 and possibly 12

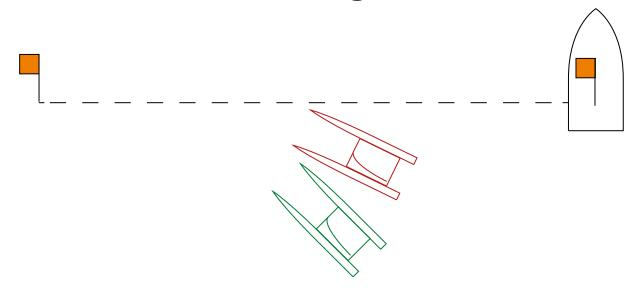
Avoidance:

Do not push into gaps that are too narrow.

Do not pressurise windward boats by abruptly luffing.

Keep clear of leeward boats.

Not giving right of way to leeward boats at the starting line



Collision risk:

When lining up on the starting line, collisions often occur if a windward boat does not provide a leeward boat sufficient space in good time. You must not block a leeward boat's starting place when beam reaching. A leeward boat must always be given sufficient space. It is also important to anticipate the increased space required by a leeward boat if its sailor enters the trapeze at the start.

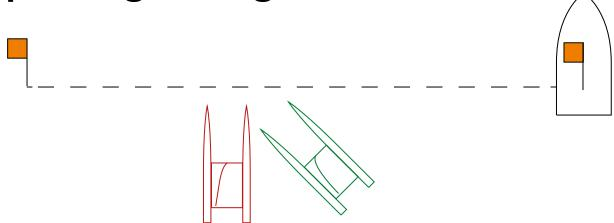
Rules:

Infringement of rule 11

Avoidance:

Keep sufficiently clear of the leeward boat in good time. If necessary, insist on right of way from the boat upwind.

At the starting line, pointing too high



Collision risk:

Some sailors tend to point very high in the last 30 seconds before the start (wind direction below 45 degrees), to create the largest possible gap to the leeward boat. This provokes the great risk of unintentionally tacking or drifting backwards and then colliding with other boats.

Rules:

Breach of rules 10, 14 or 20

Avoidance:

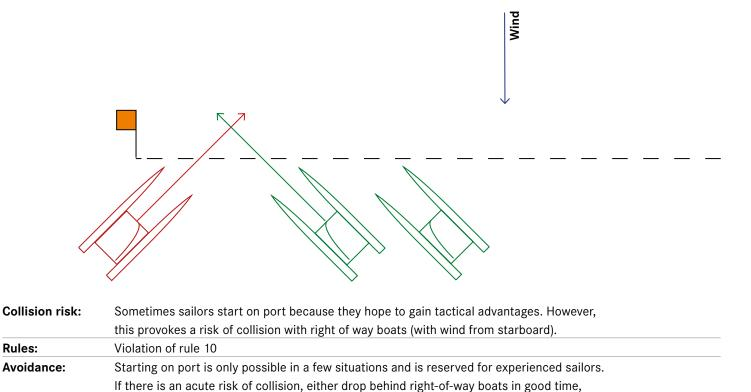
When approaching the starting line, do not stand higher than 45 degrees to true wind.

Pull the traveller amidships relatively late, leave the sheet eased and only accelerate a few seconds before the start signal.

Wiggling with the rudder is not very effective with the A-Cat and is not a suitable avoidance strategy.

Starting on port

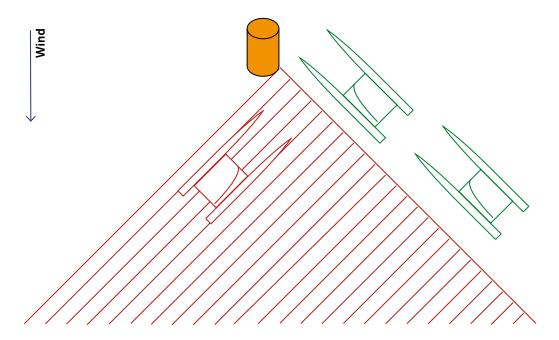
slow down by easing sheet or tack away.



Avoid collisions at all costs

Collision risk:	Occasionally, right-of-way boats stubbornly insist on their right of way and even accept collisions.
	Or they change course at such short notice that boats that have to give way can not keep clear.
Rules:	Breach of rule 14 or 16
Avoidance:	In the event of non-compliance and in the event of damage, they can also be disqualified.
	Therefore, if in any doubt, take evasive action in good time ("manoeuvre at the last moment"),
	then protest the boat that is

At the windward claiming mark room (mark to port)



Collision risk: Some sailors mistakenly believe that there is mark room for boats on port in the three-length zone

at the windward mark, and tack into crowds of boats with right of way.

Even if the tack is successful in front of the boats with right of way: If these boats have to change course

to avoid a collision, you are are breaking the rules. Serious collisions often occur.

Rules: Breach of rule 10 and possibly 13, 16

Avoidance: Sail with foresight and caution.

Only tack into sufficiently large gaps! Alternatively, if there is enough space, sail through a gap

to windward of the convoy and only tack there.

If necessary, slow down or bear away in good time to tack behind the stern of boats with right of way.

Sudden manoeuvres

Collision risk: Often sailors make very sudden manoeuvres such as tacking or jibing, thereby gaining the right of way.

However, due to the suddenness of the manoeuvre, boats that are obliged to give way hardly have the chance

to manoeuvre and violent crashes occur.

Rules: Breach of rule 16

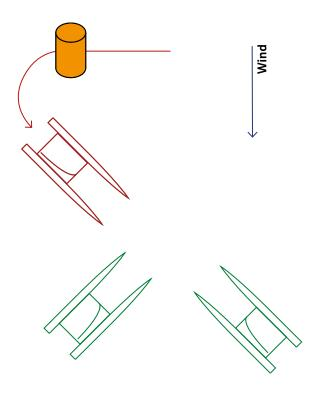
Avoidance: Plan manoeuvres carefully and let boats that have to to give way sufficient time to react.

Due to the high speed and the use of trapeze, the appropriate time to take evasive action is significantly

longer than with many other types of boat, depending on the wind conditions.

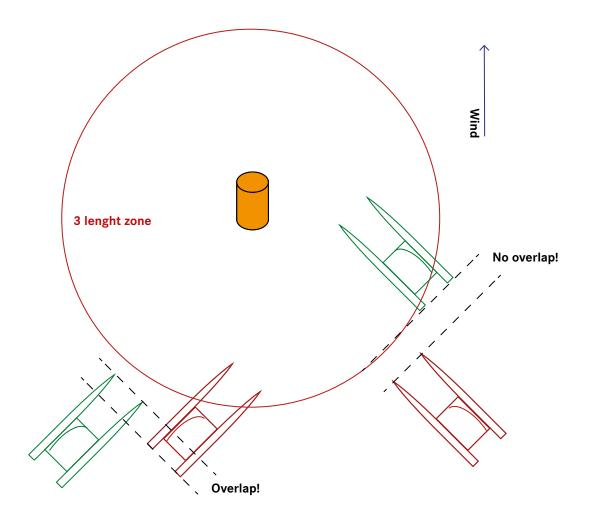
However, boats that have to give right of way are obliged to react immediately.

Observe the right of way on the downwind course



Collision risk:	Sailing on the downwind leg on port and looking to leeward it is easy to forget right of way boats.
	This can lead to dangerous collisions at high speed and cause major damage.
Rules:	Breach of rule 10
Avoidance:	On the downwind course, observe the position of the other boats. If necessary,
	gybe in good time or give way briefly to avoid a collision.

Mark room at leeward marks

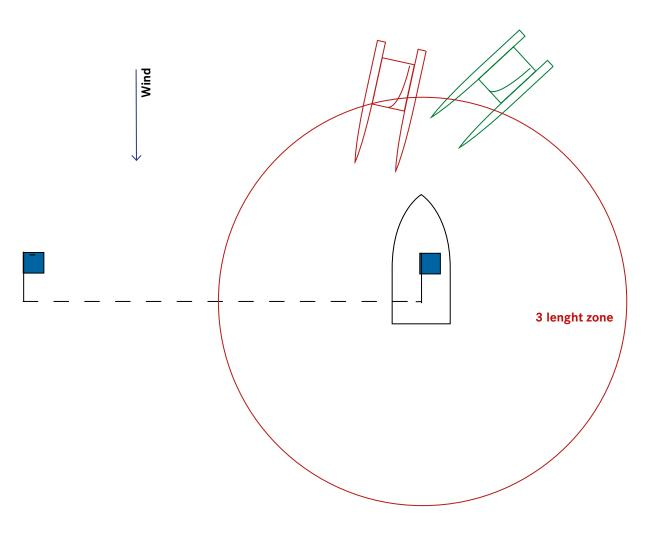


Collision risk:	When rounding leeward marks, many sailors do not give enough room for the boats on the inside
	when they reach the three-length zone, despite the existing overlap, and collisions occur.
Rules:	Infringement of rule 18
Avoidance:	Sufficient room must always be kept from boats on the inside.
	If there are several boats on the outside, they must all give space to the inner boats.
	The outermost boat has absolutely no right of way.
	In case of doubt, you must make a large outside turn.

No overlap = no mark room

Collision risk:	Boats often push into a crash-intensive inside position at leeward marks, even though there was no overlap
	with the boat in front when they reached the three-length zone. Or they hit the boat in front from behind.
	(Whether the wind is coming from starboard or port is irrelevant in both scenarios).
Rules:	Infringement of rule 18 and/or 12
Avoidance:	Slow down in good time by easing sheet (if absolutely necessary, you can briefly put your leg in
	the water to brake) or take an outside curve.

Mark room at finish line marks



Collision risk:	When approaching the finish line, some sailors do not let their opponents mark room even after reaching the threelength zone at the boundary markers and despite overlapping. This leads to collisions.
Rules:	Breach of rule 18
Avoidance:	Unlike at the starting line, rule 18 applies to finish lines.
	Therefore, the inside boat must be given mark room at both boundary marks,
	if there was an overlap when reaching the three-length zone.

Remember – Safe racing is no accident!